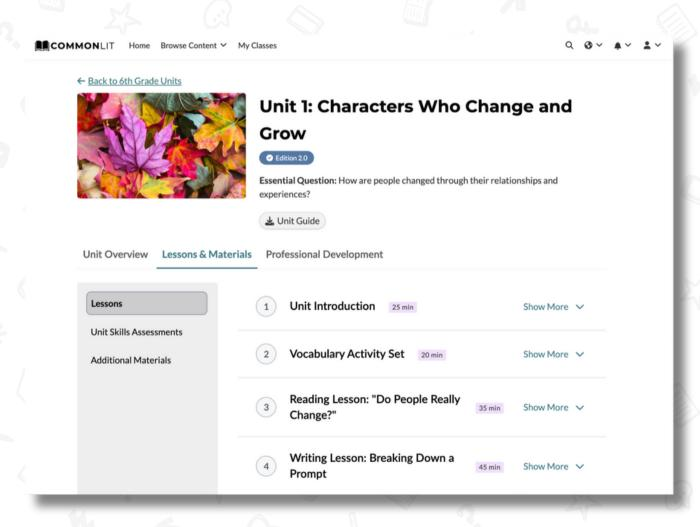
Getting Started with a CommonLit 360 Unit: Accessing Materials

1. Within your unit, navigate to the Lessons and Materials page.



Getting Started with a CommonLit 360 Unit: Accessing Materials

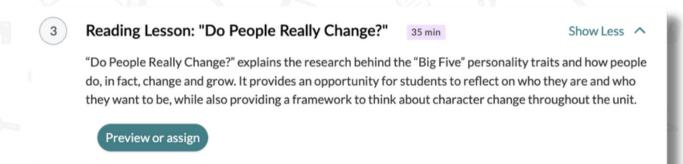


Reading and Writing Skill Lessons

2. Locate your lesson and click "show more."

For each lesson you may see:

- Lesson description
- Facilitation instructions
- Suggested length of the lesson
- Links to assignment materials
- "Preview or Assign" button



Writing Lesson: Breaking Down a Prompt

45 min

Show Less

This writing lesson establishes the importance of a fundamental skill: carefully breaking down a prompt.

Students apply this skill to a prompt about the reading lesson "Do People Really Change?", which asks them to reflect upon their own personality and areas of growth.

Preview or assign

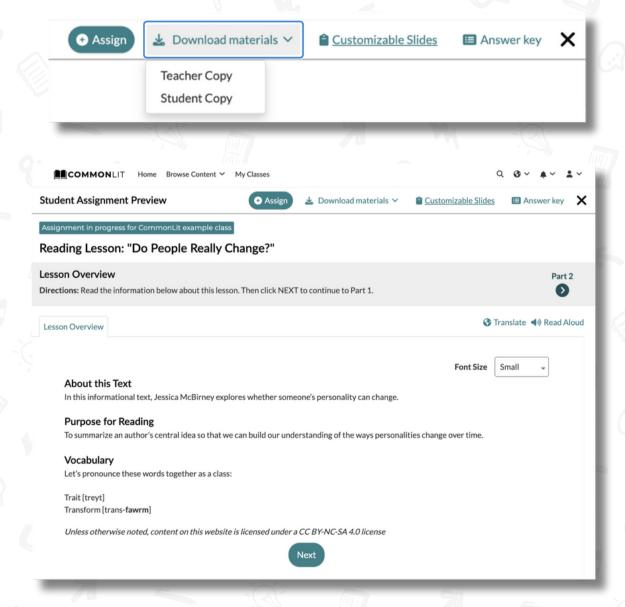
Getting Started with a 360 Unit: Accessing Materials



Reading and Writing Skill Lessons

3. Click "Preview or Assign" to locate materials.

On the top right of the page, you can access your Teacher Copy and Student Copy* by clicking "Download materials." You will only need the student copy if you are planning to teach with paper and pencil. For more on assigning digitally, see here.



Getting Started with a 360 Unit: Accessing Materials

Other Lessons Types & Writing Culminating Task Lessons Lessons and Materials Page

For these lessons, you will be able to use links available on the Lessons and Materials page. As you are planning for facilitation, consider:

- If you want to print/post reference sheets and/or anchor charts
- If you will use the provided slide decks "as is" or if you will edit them.
- If you will print student copies for students or whether you will digitally assign Google docs via your LMS (Google Classroom, etc)

